

The Blockchain Group

ALTBG – Europe's First Bitcoin Treasury Company

Listed on Euronext Growth Paris (\$ALTBG)

Bitcoin Treasuries Digital Conference

July 8, 2025

ALTBG HAS A VIBRANT AND ENGAGED COMMUNITY

📀 Bitcoin: Treasury Company Analytics - Blockchain Group								
Euronext Growth Paris	urope's first Bitcoin Tre , began accumulating E				cquiring more bitcoin per share ow to learn more about The Biockche		3	
Bitcoin Treasury Adoption: Nov 2024. BTC Holdings 1,904		Return Since Adoption		TB0 Price €3.53		% of 21m 0.009%		
Stock Perform	Market Overview	• Substantion book	Etosis Price & Holdings	0	Share Metrics		•i	
	Market Gep Back Shares DMARd Shares	54.22 -Banka (20) 50,578 -Banka (20) 126,661,845 328,251,255		1,984 87C 6206,329M 5101,529	TTC / Have Sharey 0.00001414 TTC / Have Sharey 0.00001454 TTC Volved Sharey 0.00001454 TTC Volved Sharey 0.00001454 TTC Volved Sharey 0.0001454 TTC Volved Sharey 0.0001454 TTC Volved Sharey 0.0001454 TTC Volved Sharey 0.00014 TTC Volved Sharey 0.00014 TSC Volved Sharey 0.00014	ITC Unexailed Pd. 53 Betwee (%) 64 55	+6.725	
	Performance Metrica II Nicole Yalei YTO Nicole Yalei QTD	-1,148.79% -1,5895						





Bitcoin Mag. Pro and Strategy Tracker Dashboards Active X and Discord Communities Community Made Content

	SOO	N	í
WIP			We

bsite Ar

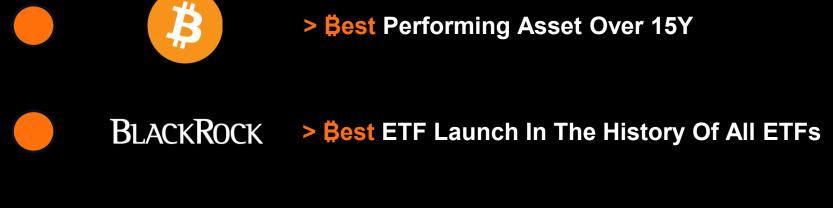
Analytics S

Share access

Communication



THE LARGEST INSTITUTIONS ARE ADOPTING BITCOIN





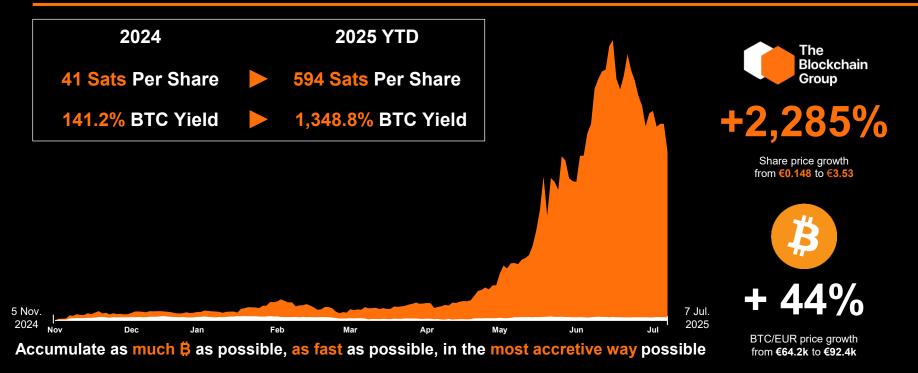
Best Strategic Reserve For The US Government

> The only thing better than Bitcoin is more Bitcoin



Copyright @ 2025 ALTBG. All Rights Reserved

ALTBG FOCUSES ON MAXIMIZING BITCOIN PER SHARE OVER TIME



> More Bitcoin is achieved by increasing BTC Yield for shareholders

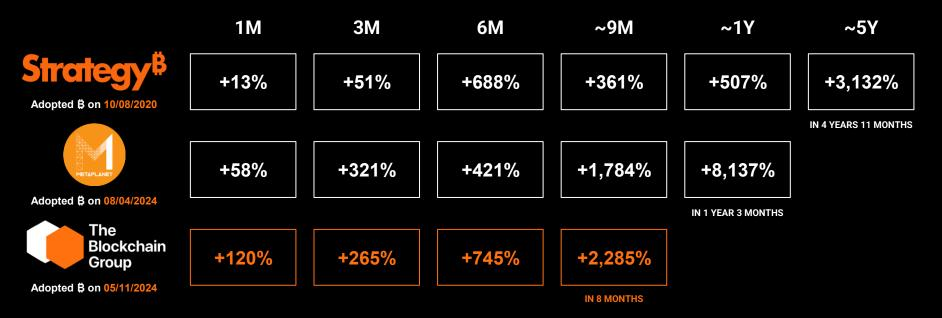
Copyright @ 2025 ALTBG. All Rights Reserved.

Note: <u>BTC Yield is a KPI</u> that reflects the percentage change in the ratio of Total BTC Holdings to Fully Diluted Shares outstanding over a given period. <u>BTC Yield is not equivalent to "yield" in the traditional financial context</u>.



ALTBG IS A TOP PERFORMING BITCOIN TREASURY COMPANY

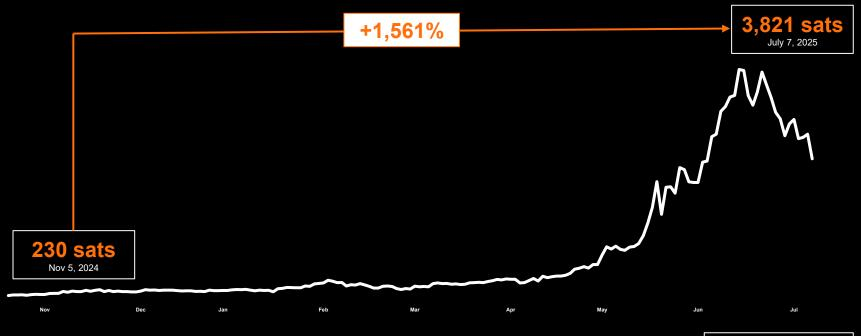
As of 07/07/2025, cumulated share price growth since adoption of Bitcoin Treasury Company strategy



> Bitcoin Treasury Companies are the fastest growing companies



ALTBG IS UP +16X IN SATS SINCE ADOPTION OF A B STANDARD



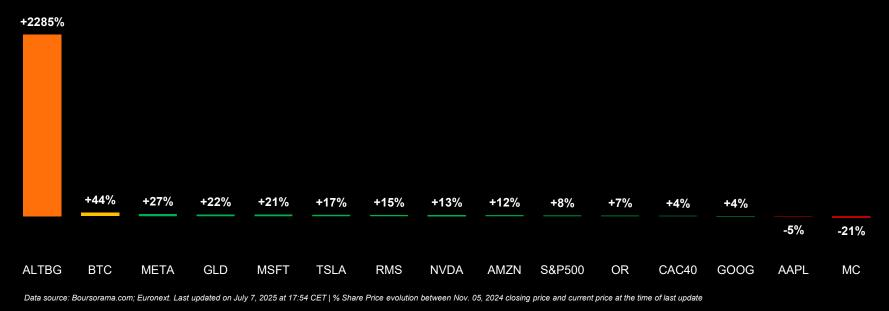
ALTBG Share Price in Sats

> There is no second Best strategy to maximize shareholder value

The Blockchain Group

ALTBG RETURNS SINCE ADOPTION OF A B STANDARD

Bitcoin Standard Era Return

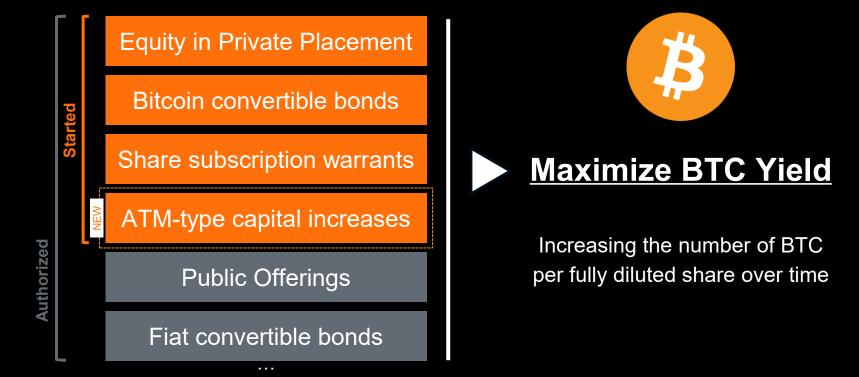


> ALTBG has outperformed BTC by 16x since B standard adoption



Copyright @ 2025 ALTBG. All Rights Reserved.

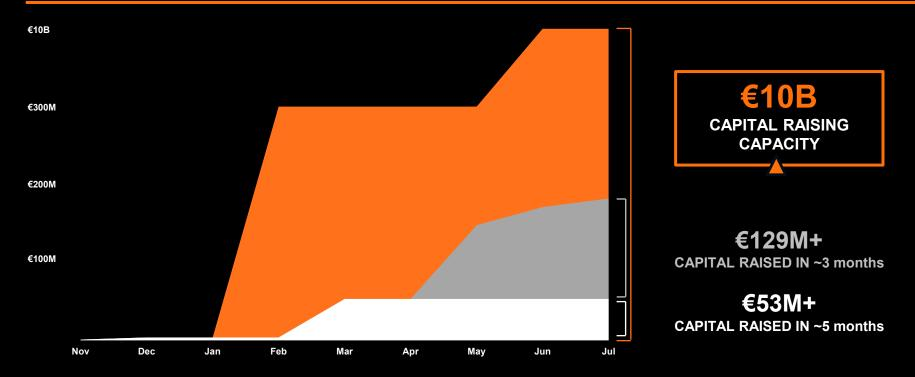
MOBILIZING FINANCIAL INSTRUMENTS TO MAXIMIZE BTC YIELD



> TBG is focused on increasing BTC per fully diluted share over time



ALTBG CAPITAL RAISING CAPACITY USAGE IS ACCELERATING



> €10B Capital Raising capacity approved on June 10th



TBG HAS LAUNCHED WORLD-FIRST BTC CONVERTIBLE BONDS





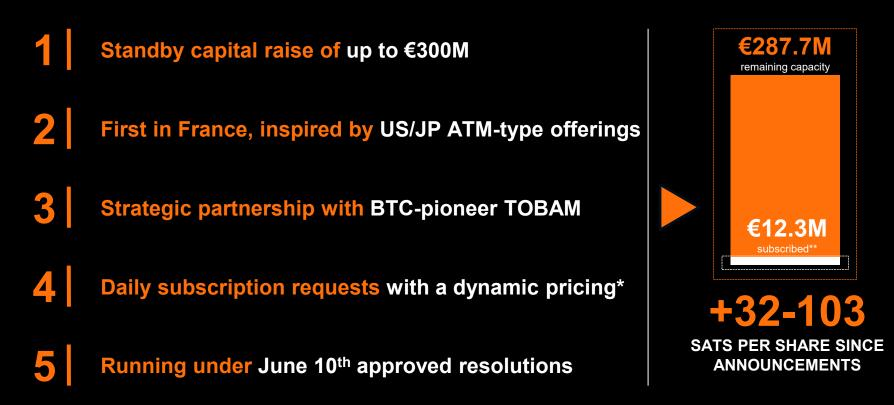


TBG HAS LAUNCHED WORLD-FIRST BTC CONVERTIBLE BONDS





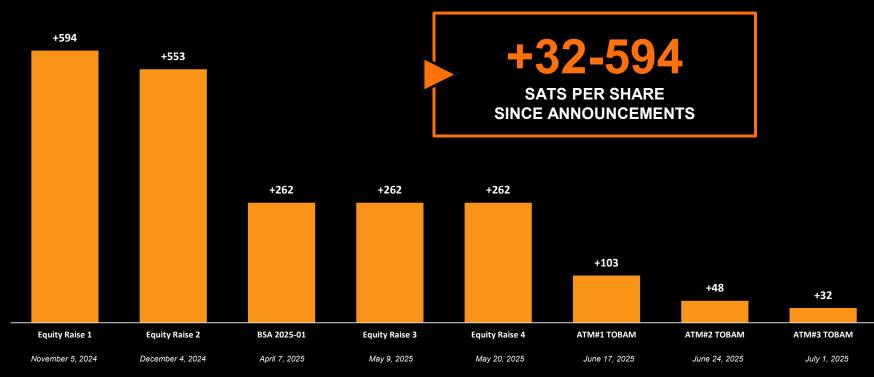
TBG HAS LAUNCHED THE FIRST ATM-TYPE PROGRAM IN FRANCE





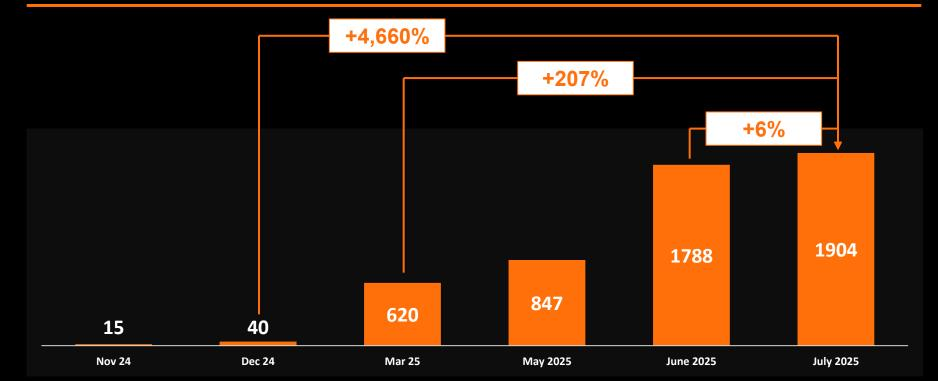
*Subscription price being the higher of (i) the closing price or (ii) the volume-weighted average price (VWAP) of the trading day preceding the request ** Taking into account all ATM raises announced as of July 07, 2025

TBG HAS RAISED +€37M THROUGH EQUITY INSTRUMENTS





ALTBG HAS GROWN ITS BTC STACK BY 47X YTD



> Holdings of + \$1,929 est. after completion of announced operations



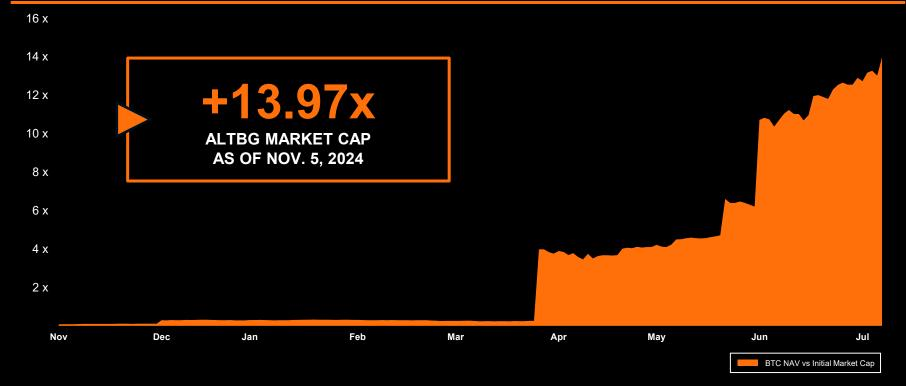
ALTBG IS \$96 AWAY FROM ITS FY25 BASE STACKING TARGET



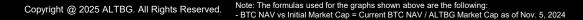
> ALTBG has achieved 63.5% of its FY25 Stacking High Target



ALTBG BITCOIN NAV VS INITIAL MARKET CAP

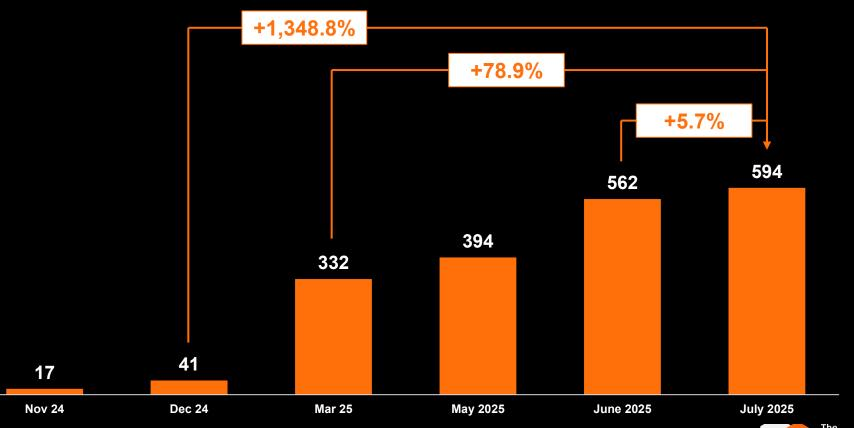


> ALTBG BTC NAV is 14x its initial Market Cap at B Standard adoption



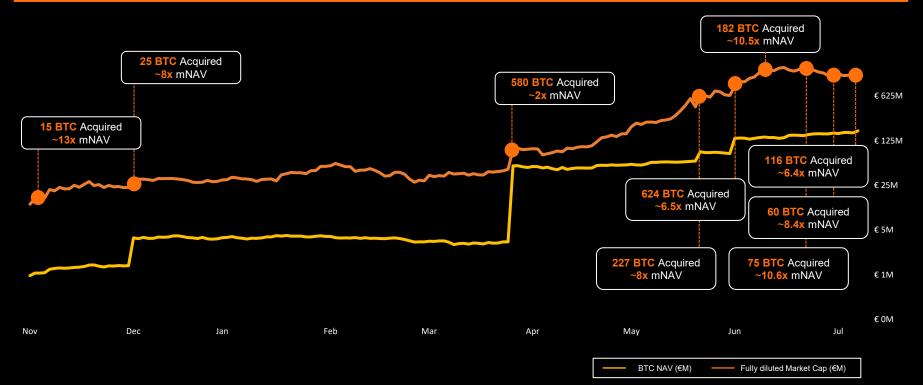
The Blockchain Group

TBG HAS ACHIEVED A BTC YIELD OF 1,348.8% YTD





ALTBG HAS ACHIEVED 4-5 MONTHS TO MNAV COVER (MMC)



> Acquiring more B, in the fastest and most accretive way possible

Copyright @ 2025 ALTBG. All Rights Reserved.

Note: The formulas used for the graphs shown above are the following: -Fully diluted Market Cap: Number of fully diluted shares x Share closing price -BTC NAV: Number of BTC held x BTC/EUR value at local market closing time



ALTBG GENERATES A 1.5% DAILY BTC YIELD SINCE B STANDARD



> ALTBG displays mNAV coverage velocity of ~128 days

Copyright @ 2025 ALTBG. All Rights Reserved.

Note: The formulas used for the graphs shown above are the following: -Historical Days to cover mNAV = In(fully diluted mNAV)/ln(1+Historical Daily Yield) -Historical Daily Yield = (Sats per fully diluted shares at measurement time / Sats per fully diluted share on Nov 5, 2024)^(1/Days since Nov 5, 2024)-1



ALTBG CONVERTS ~1.27x PREMIUM UNITS / MONTH INTO BTC NAV



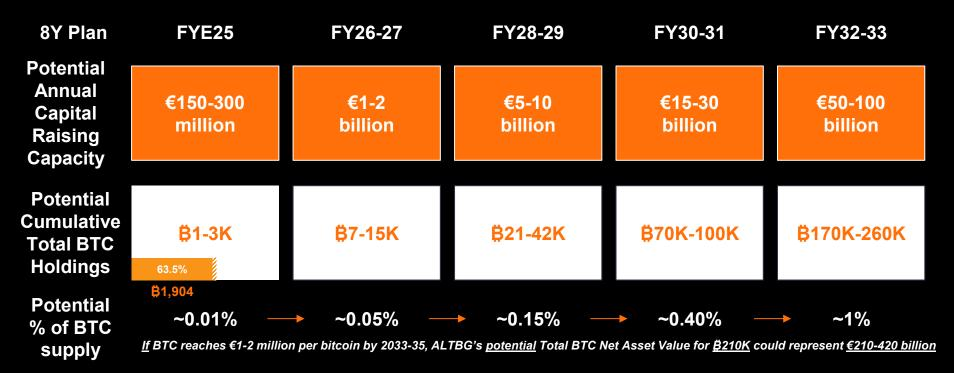
> Harnessing ALTBG's mNAV, at the highest velocity possible

Copyright @ 2025 ALTBG. All Rights Reserved.

Note: The formulas used for the graphs shown above are the following: -Premium Compression Velocity (PCV) = (Fully diluted mNAV – 1) / Historical MmC -Historical MmC = Historical Days to cover mNAV converted to months -PCV as % of mNAV = Premium Compression Velocity / Fully diluted mNAV



ALTBG AMBITIONS TO ACQUIRE ~1% TOTAL BTC SUPPLY OVER 8Y



> ALTBG could become Europe's largest publicly traded corporation

Copyright @ 2025 ALTBG. All Rights Reserved.

Note: <u>The breakdown shown across FY2025-2033 is illustrative and may vary depending on market conditions</u>. The information provided in this presentation includes forward-looking statements. Forward-looking statements involve various known and unknown <u>risks and</u> <u>uncertainties</u>, which may cause actual results to differ significantly from those expressed or implied in such statements.



